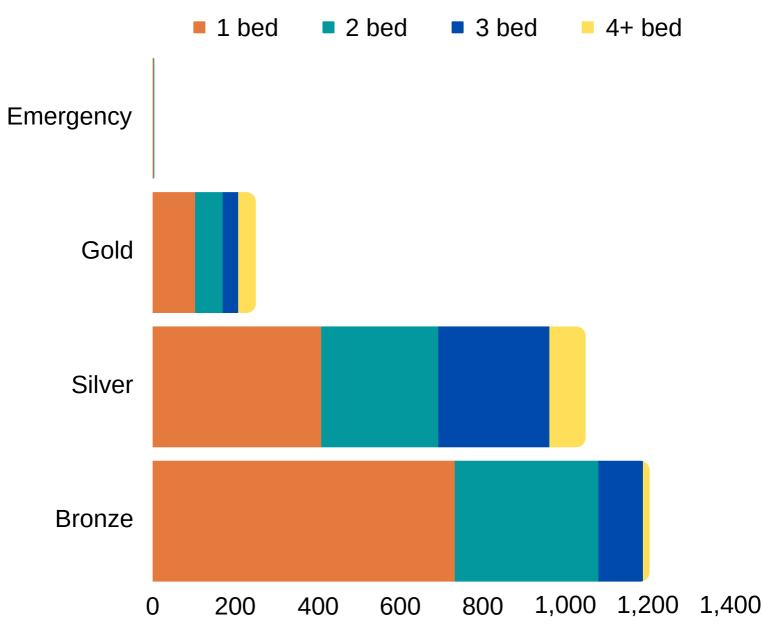
### Homefinder Somerset in the South Housing Options Area

2,507 HOUSEHOLDS ARE REGISTERED (JANUARY 2024)
THE SOUTH HOUSING OPTIONS AREA COVERS THE FORMER
SOUTH SOMERSET DC AREA





50%

of households need a 1 bed home

48%

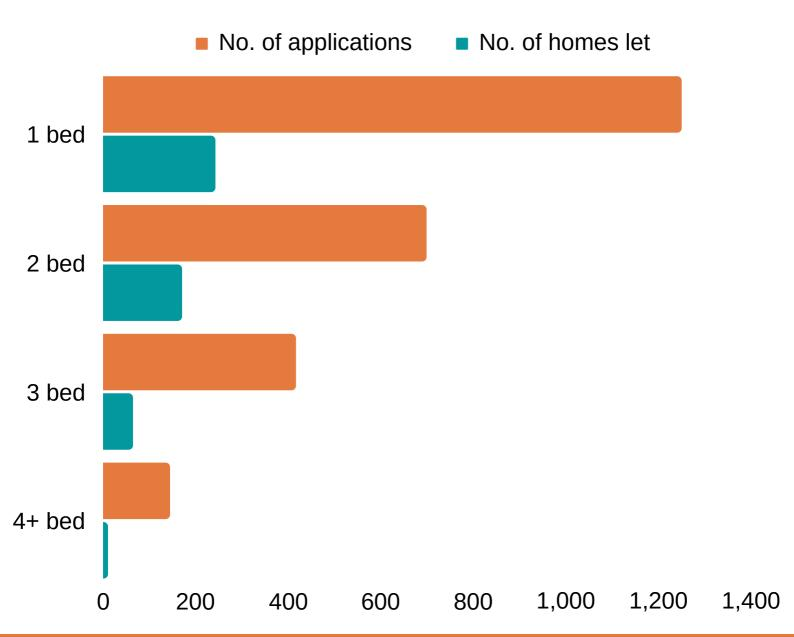
of households are in Bronze Band

**236** 

The number of new or updated applications received by South in December 2023

### 486 homes were let in the South Housing Options Area in 2023

### NUMBER OF HOMES LET COMPARED TO NUMBER OF APPLICATIONS



DATA REFERS TO HOMES LET IN THE SOUTH HOUSING OPTIONS AREA BETWEEN 1 JANUARY AND 31 DECEMBER 2023

102

The average number of bids

211

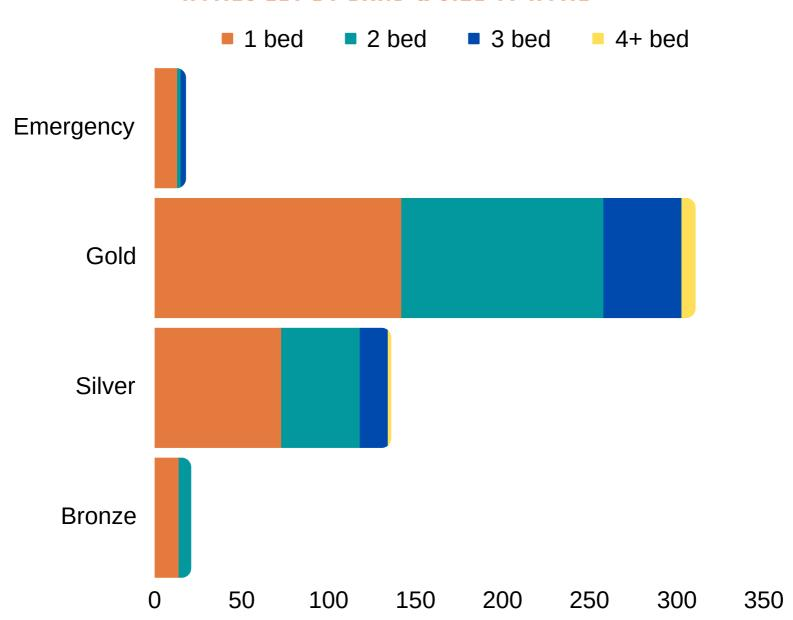
Homes had over 100 bids

489

The highest number of bids for a property

# Homes let in the South Housing Options Area in 2023 by Band





DATA REFERS TO HOMES LET IN THE SOUTH HOUSING OPTIONS AREA BETWEEN 1 JANUARY AND 31 DECEMBER 2023

64%

28%

4%

were let to
households in Gold
Band

were let to households in Silver Band were let to households in Bronze Band

## Homes let in the South Housing Options Area in 2023 by Area



